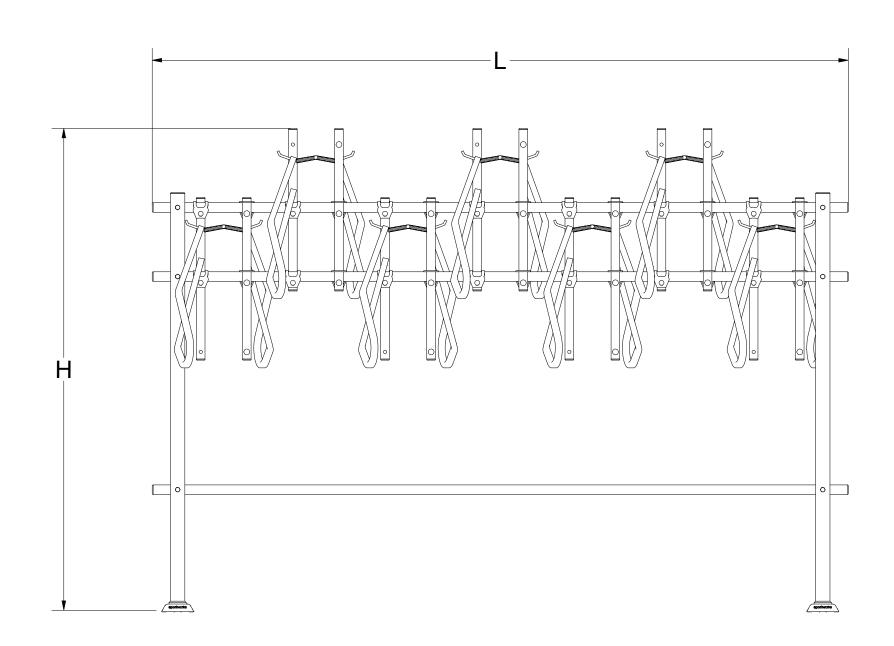


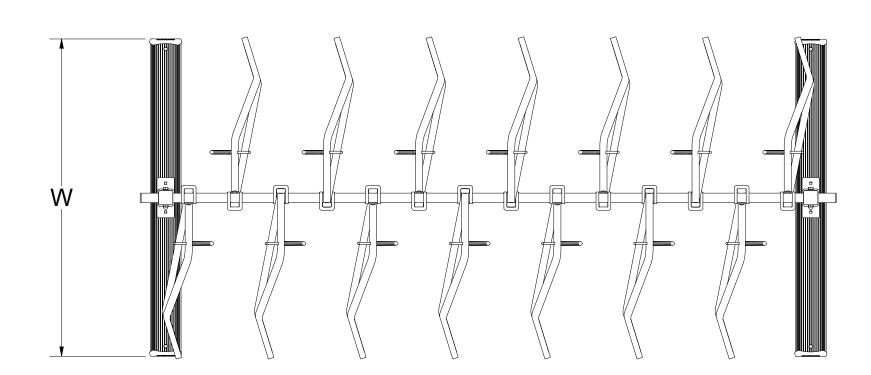
SEE PAGE 2 FOR DIMENSIONS



VERTICAL+ FLOOR MOUNT SINGLE-SIDED RACK DIMENSIONS					
BIKE SPACING	BIKE CAPACITY	L	W	Н	
13	2	34.8	34	84	
13	3	47.8	34	84	
13	4	60.8	34	84	
13	5	73.8	34	84	
13	6	86.8	34	84	
13	7	99.8	34	84	
13	8	112.8	34	84	
13	9	125.8	34	84	
16	2	40.8	34	84	
16	3	56.8	34	84	
16	4	72.8	34	84	
16	5	88.8	34	84	
16	6	104.8	34	84	
16	7	120.8	34	84	
17	2	42.8	34	84	
17	3	59.8	34	84	
17	4	76.8	34	84	
17	5	93.8	34	84	
17	6	110.8	34	84	
17	7	127.8	34	84	
18	2	44.8	34	84	
18	3	62.8	34	84	
18	4	80.8	34	84	
18	5	98.8	34	84	
18	6	116.8	34	84	
18	7	134.8	34	84	







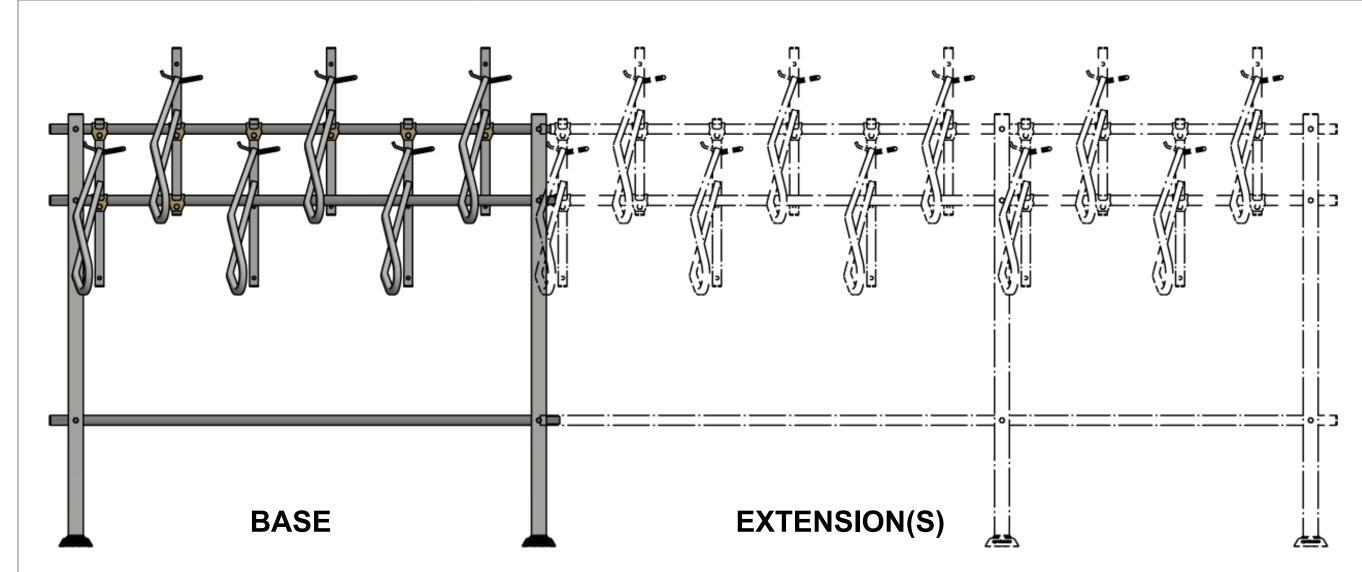


SEE PAGE 4 FOR DIMENSIONS



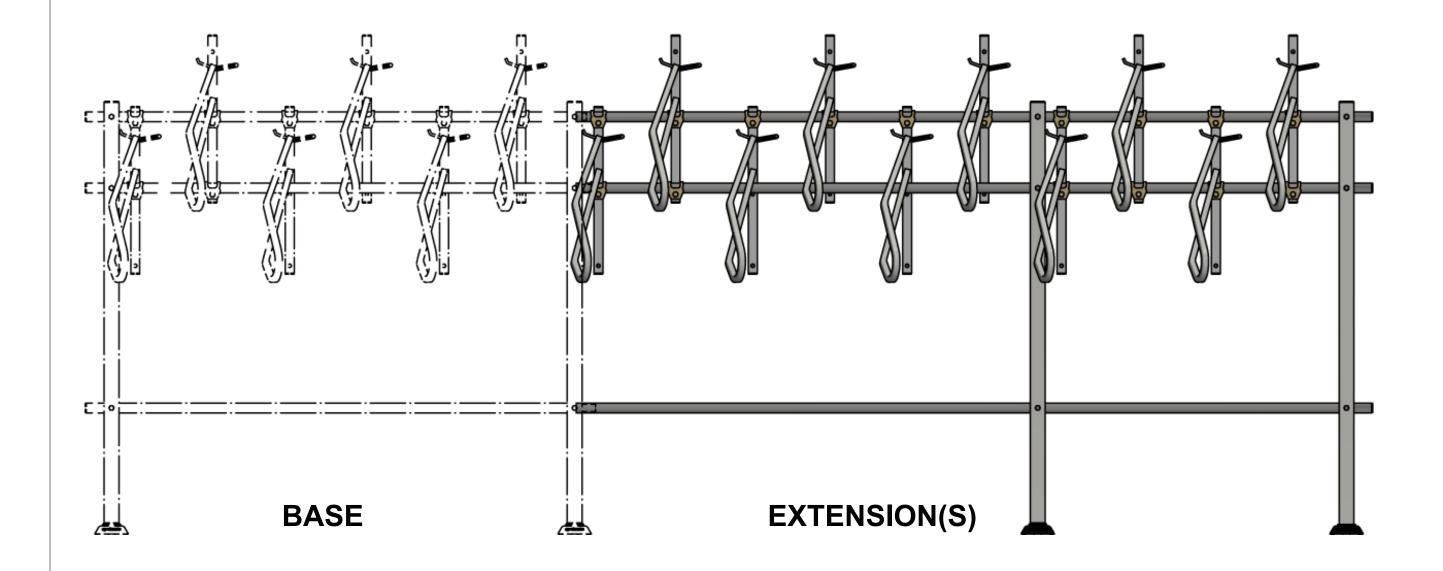
VERTICAL+ FLOOR MOUNT DOUBLE-SIDED RACK DIMENSIONS					
BIKE SPACING	BIKE CAPACITY	L	W	Н	
13	4	34.8	56	84	
13	6	47.8	56	84	
13	8	60.8	56	84	
13	10	73.8	56	84	
13	12	86.8	56	84	
13	14	99.8	56	84	
13	16	112.8	56	84	
13	18	125.8	56	84	
16	4	40.8	56	84	
16	6	56.8	56	84	
16	8	72.8	56	84	
16	10	88.8	56	84	
16	12	104.8	56	84	
16	14	120.8	56	84	
17	4	42.8	56	84	
17	6	59.8	56	84	
17	8	76.8	56	84	
17	10	93.8	56	84	
17	12	110.8	56	84	
17	14	127.8	56	84	
18	4	44.8	56	84	
18	6	62.8	56	84	
18	8	80.8	56	84	
18	10	98.8	56	84	
18	12	116.8	56	84	
18	14	134.8	56	84	





Vertical+ and Vertical No Scratch® Floor Mounted Daisychaining

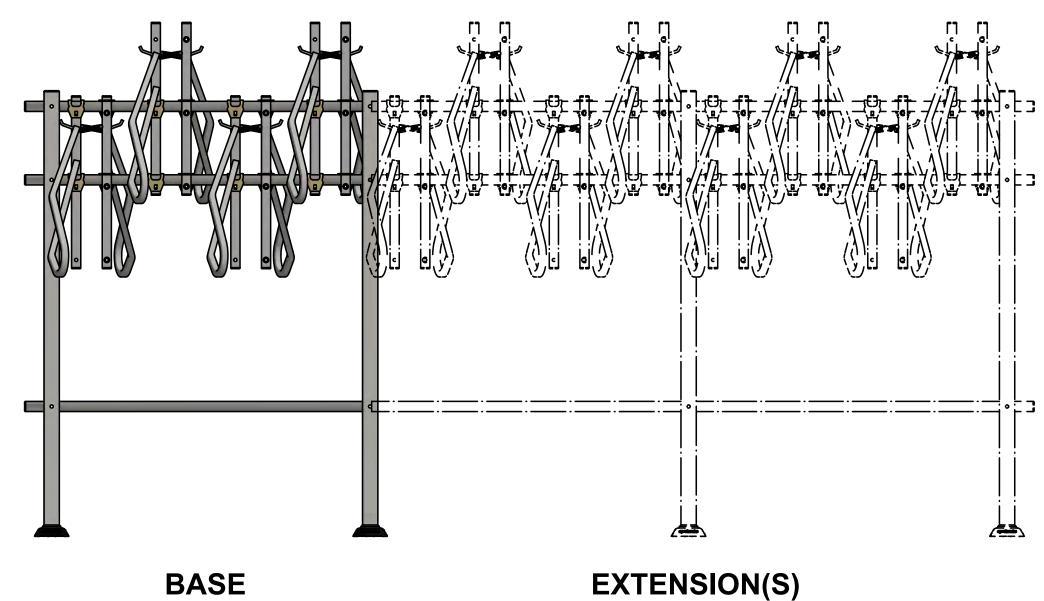
When daisychaining Vertical+ and Vertical No Scratch® rack modules, build each successive module so that the first bike support loop is height staggered relative to the adjacent loop in the prior module.



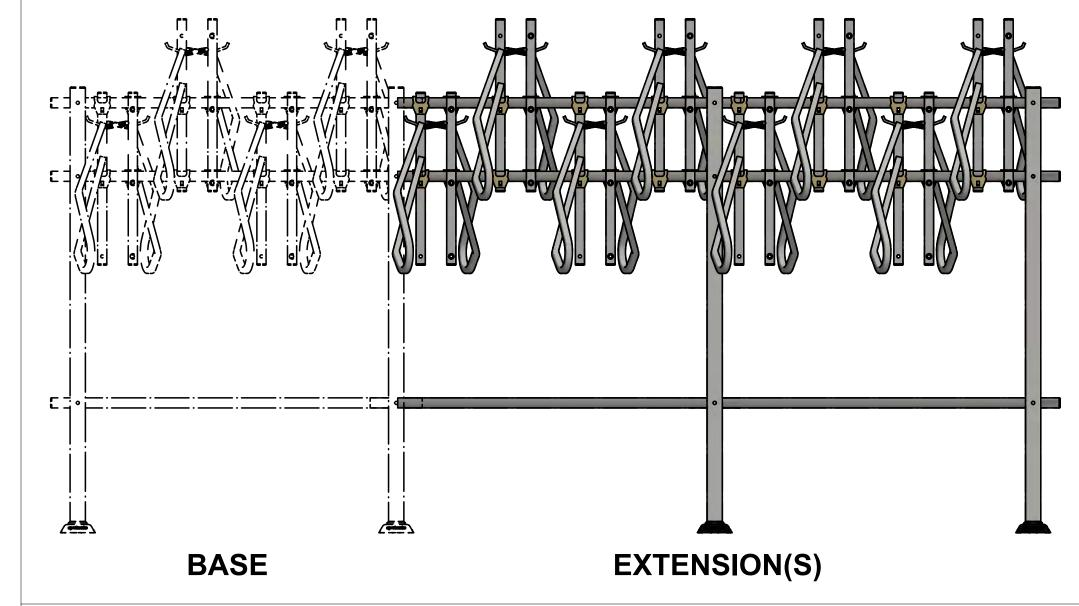
Part number explanation:

- Base modules have a B as the 5th digit of the part number and include two uprights and two feet
- Extension modules have an E as the 5th digit of the part number and include one upright and one foot



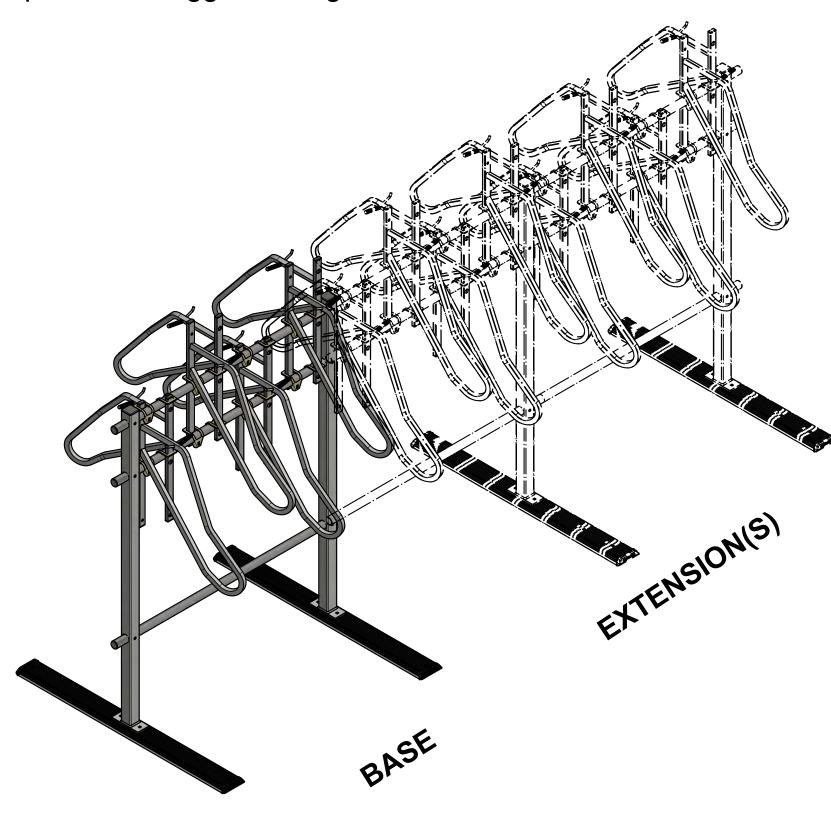


BASE



Vertical+ Double Sided Daisychaining

When daisychaining double sided vertical+ rack modules, modules will have 4 loops/side in each module to ensure loops are at staggered heights when installed.



Part number explanation:

- Base modules have a B as the 5th digit of the part number and include two uprights and two feet
- Extension modules have an E as the 5th digit of the part number and include one upright and one foot

Sportworks Northwest Inc. | 15540 Wood Red Rd NE, Bldg A-200 | Woodinville, WA 98072 | www.sportworks.com Contact: Tel: 425-483-7000 | Fax: 425-488-9001 | salesandsupport@sportworks.com

6